

Antenna JRMD -400 - 10/11 is designed for microwave links at the frequency band 10 and 11 GHz. The new generation is coming in a deep reflector dish design with a massive holder.

#### **Electrical parameters:**

Frequency range 10.0 - 12.0 GHz

**Gain** - Low frequency  $29.0 \pm 1 \text{ dBi}$ 

**Gain** - High frequency  $30.0 \pm 1 \text{ dBi}$ 

Front to back ratio ≥ 50 dB

**Beamwidth**  $_{-3 \text{ dB}}$  4.6° ± 1°

**Return loss**  $\geq 14 \text{ dB}_{/10.3-11.7 \text{ GHz}}$ 

**Polarization** Linear, vertical/horizontal

**ETSI standard Class 2** ETSI EN 302-217-4-2 v1.5.1

#### **Mechanical parameters:**

**Parabola** Ø 400 mm, Aluminium alloy

**Radome** UV steady plastic ABS

**Input / output** Circle waveguide Ø 19 mm

**Installation for mast** Ø 40 - 120 mm

Operating wind load 180 km/h (112 mph)

Survival wind load 240 km/h (149 mph)

Weight of antenna 3.4 kg (7.5 lbs.)

**of holder** 3.2 kg (7.0 lbs.)

**Shipping dimensions** 

of antenna 475 x 475 x 350 mm / 4.3 kg (9.5 lbs.) of holder 180 x 170 x 165 mm / 3.5 kg (7.7 lbs.)

Contact: Jirous, spol. s r.o. info@jirous.com August 2018



#### **Usage:**

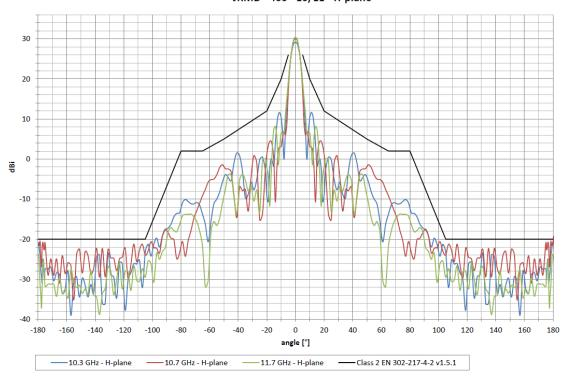
- deep parabola for better parameters
- easy to assembly: first the holder and then the antenna only by 2 screws
- fine setting elevation (of gradient) and azimuth ± 20°
- extreme wind stability

The antenna is supplied with a holder that allows easy mounting on a mast. The holder can be installed separately on the mast. Subsequently, you can simply hang up the antenna with microwave unit into it. The holder allows precise adjustment in both directions. Ready for right and left side mounting.

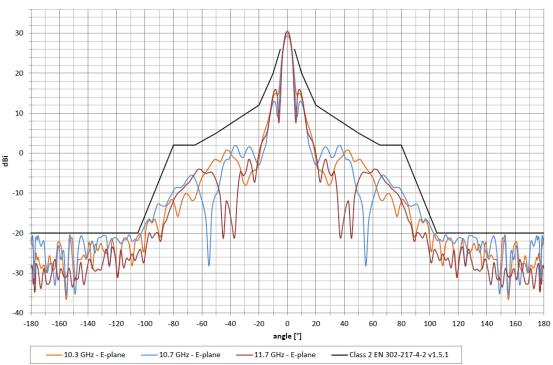


### Measurement of radiation pattern:

JRMD - 400 - 10/11 - H-plane

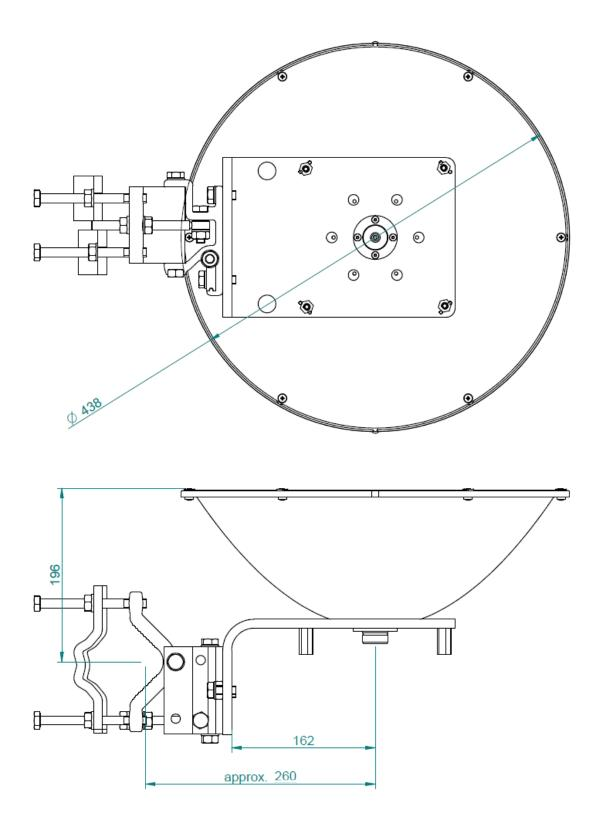


JRMD - 400 - 10/11 - E-plane



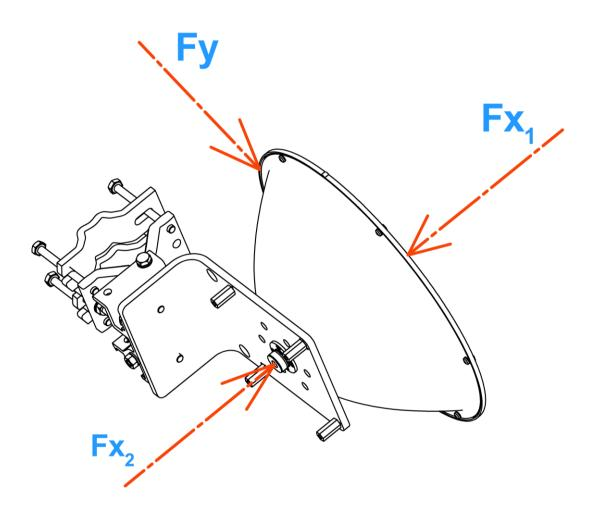


### **Outline:**





# Wind loading:



Wind Loading at 200 km/h (125 mph)		
Direction	Force [N]	Force [lbf]
Fx1	344	88
Fx2	313	70
Fy	17	4